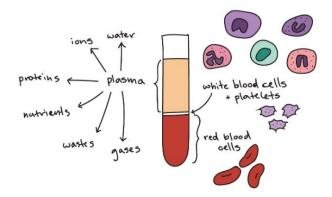
Science 30	Unit A: Biology
Lesson 6 - The Blood	84 mins

Blood Components



Made of:

- Red Blood Cells: a biconcave shaped cell with hemoglobin to carry oxygen
- plasma: the pale yellow fluid portion of blood where the cells are suspended
- white blood cell: a colourless blood cell that acts to defend the body against diseases and other foreign invaders
- platelet: a particle found in the bloodstream that begins the blood-clotting process at the site of a wound

45% Erythrocytes, Hemoglobin is a protein that can change shape to hold oxygen to become oxyhemoglobin, replaced every 120 days.

55% of the total volume, acts as a kind of soup broth.

Leukocytes, 1 for every 600 red blood cells, replaced every 20 days

They rupture (explode) to produce chemicals to fight off disease and activate fibrinogen.

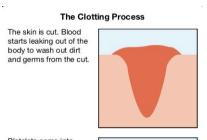
Fibrinogen - fixes cuts but ONLY when a platelet "calls" for it. Converts to fibrin to help make a "net" to prevent cells from exiting a wound.

The clotting process

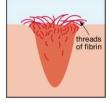
fibrin: a thread-like insoluble protein formed from fibrinogen The threads of fibrin mesh to form the fabric of a blood clot.

blood clot: a jellylike, solid mass consisting mainly of red blood cells trapped in a net of fibrin fibres

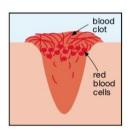
hemophilia: a blood disorder involving the blood's reduced ability to clot, which can lead to excessive bleeding



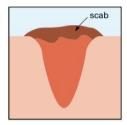
Platelets come into contact with the rough surface of the cut. The platelets rupture and release chemicals that convert fibrinogen into threads of fibrin.



Red blood cells get caught in the fibrin net to form a blood clot.



The clot hardens to form a protective barrier known as a scab.



Science 30 - Lesson 6 - The Blood

	Name:
1)	List the four components of blood in decreasing order of their relative volume in whole blood (from most abundant to least abundant).
2)	Carbon monoxide is a colourless, odourless gas produced during the combustion of fossil fuels, including gasoline. Carbon monoxide binds to the hemoglobin in red blood cells much faster and more strongly than does oxygen. Based on your knowledge of the role of red blood cells, explain why exposure to carbon monoxide can be so dangerous.
3)	Leeches and vampire bats are both parasites that feed on animal blood. After they use their sharp teeth to cut the surface of the animal's skin, they release a blood-thinning chemical called an anticoagulant that not only stops blood from clotting but also allows greater blood flow by dilating blood vessels.
	Explain why an anticoagulant might be useful for treating circulatory system problems.
4)	Leukemia is a type of cancer where the body produces large numbers of abnormal blood cells—particularly white blood cells—that do not function properly. a) How could having improperly functioning white blood cells affect people with leukemia?
	b) Why would doctors treat leukemia by giving patients a bone marrow transplant?
5)	Burn victims suffer a significant loss of skin tissue and are, therefore, highly susceptible to deadly dehydration What blood component best addresses this problem?

6)		er patient receiving radiation treatment is often unable to produce enough of a key blood component events uncontrollable internal bleeding. Identify the blood component given to this patient in a sion.
7)	bone r	ody produces millions of red blood cells in the bone marrow every second. White blood cells are made in narrow at twice the rate of red blood cells. However, in a given sample of blood, nearly 45% of the blood tells of red blood cells and less than 1% is made of white blood cells. Suggest a reason for the lower volume of white blood cells in a sample of blood even though they are produced at twice the rate of red blood cells.
	b)	Most agents that cause disease are outside the bloodstream and are found in the fluid spaces between tissue cells. Use this information to develop another reason for the lower volume of white blood cells in a sample of blood.